

GO TEAM BUSINESS MEETING

September 30, 2024 4:00PM



School Strategic Plan

Strategic Plan & Priorities Review SMART Goals Data Discussion Spring MAPS GMAS School Uniform Discussion Principal's Report Current Enrollment & Leveling Information about our school



2021-2025 STRATEGIC PLAN

Mission

sion Through a continuing culture of equity, trust, and collaboration, every student will graduate ready for college, career, and life with a dedication to community involvement and service.

3.



An inclusive, culturally sustainable school community where educators inspire, families engage, and students are passionate about learning and preparing for their rapidly changing world.

SMART Goals

The percentage of students who graduated in 4 years will increase from 89.8% to 93% in June 2025 The percentage of students in grades 9-12 attending school will increase from 86% to 90% according to the districts ADA (from APSgraphs) By June 2022, establish a mechanism for determining staff satisfaction.

Vision

By June 2022, determine a data set that will be used to quantify parent participation

APS Strategic Priorities & Initiatives

School Strategic Priorities

- Fostering Academic Excellence for All Data Curriculum & Instruction Signature Program
- Offer a rigorous and culturally sustainable

curriculum that prepares students for college, career, and civic engagement

Ensure a safe and effective learning environment that encourages student engagement and quality work

Use existing and appropriate tools to measure, analyze, and communicate student progress

School Strategies

1A. The master schedule includes over twenty AP classes and a significant offering of honors classes. Various student data is used to identify potential enrollees in these higher level courses, and students are encouraged to reach beyond their comfort zones for a reasonable challenge. Course additions include: Contemporary Literature, African American Studies, Forensic Science, & Music Technology (future additions include:Adding Physical Science as a science option - & Advanced Applied Algebra)

1B. We have partnered with Georgia State University and Atlanta Technical College to offer opportunities for college courses during the school day.

1C. CTAE programs will continue the process of achieving industry certification.

2A. Administrators will support teachers' efforts to minimize classroom disruptions and protect instructional time. 2**B**. PLC's. Build master schedule that protected for incorporates time 2C: Proactive process in place to prevent student failure (Edgenuity, Saturday School, etc.). 3A. All content areas will use frequent common formative assessments to gauge student mastery and prescribe individualized remediation.

3B. Further our work regarding teacher clarity: developing learning targets, identifying focus standards, defining student success criteria, creating/modifying common assessments, and specifying remediation activities. 3C. All teachers keep Infinite Campus up to date (minimum of 1 grade per week); Continue use of the Schoology, learning management system, as a clear, current, and a key tool for students and parents to support their academic success.

Building a Culture of Student Support Whole Child & Intervention Personalized Learning

4. Create a welcoming, inclusive, and responsive school culture embracing the diverse communities that comprise the Midtown family.

 Build teacher and counselor knowledge, understanding, and skills to meet the diverse social

and academic needs of students.

4A. Continue use of Chris 180, and on site mental health services provider. Ernst and Young partnership and One Goal Initiative that build a cohort of students who will be supported and nurtured from their junior year of high school through their first year of college.

4B. Parent meetings will be held at variety of times, including mornings, afternoons, and evenings to allow parents to participate regardless of their work schedule.

4C. Offer a broad selection of clubs and organizations that appeal to the wide range of interested of our diverse student body.

4D. Build a robust co-teaching program through the curriculum. Offer ongoing parent learning sessions focused on issues pertaining to students with disabilities, the SST/504 process and supports, etc., to equip our students and their families with skills to successful here and beyond.

4E. Increased student supports with include graduation coach, bilingual engagement specialist, student support clerk and a therapy dog.

5A. Provide teachers the professional learning necessary to ensure the student master of 21st Century Skills.

Mission

Through a continuing culture of equity, trust, and collaboration, every student will graduate ready for college, career, and life with a dedication to community involvement and service.



An inclusive, culturally sustainable school community where educators inspire, families engage, and students are passionate about learning and preparing for their rapidly changing world.

SMART Goals

The percentage of students who graduated in 4 years will increase from 89.8% to 93% in June 2025 The percentage of students in grades 9-12 attending school will increase from 86% to 90% according to the districts ADA (from APSgraphs)

By June 2022, establish a mechanism for determining staff satisfaction.

Vision

By June 2022, determine a data set that will be used to quantify parent participation

APS Strategic Priorities & Initiatives

School Strategic Priorities

Equipping & Empowering Leaders & Staff Strategic Staff Support Equitable Resource Allocation 6. Value teacher time by ensuring sustainable workload and offsetting new responsibilities with reduced tasks or increased compensation when possible7. Directly solicit and act on teacher input regarding course selection, professional development, instructional resources, communication, and collegiality.

8. Provide a mechanism for teachers to increase leadership and mitigate burnout

School Strategies

6A. Administrative team and SELT will conduct frequent observations and provide frequent feedback to all teachers. Teachers will have opportunities to share exemplary strategies.6B. Continue to build the team by incorporating SEL moments among the staff (recognizing professional and personal achievements, faculty pot lucks, etc.)

7A. Provide the infrastructure and staffing necessary to address technology across the curriculum. 7B. Continue one to one chromebook initiative.

7C. Provide Instructional Materials and
TD:manipulatives to enhance the classroom
environment.7D:STEAMCartstoassistw/ArtsIntegration8A. Increase the number of teacher with
AP, Gifted)credentials and certifications for advanced
learning (e.g.

Creating a System of School Support Strategic Staff Support Equitable Resource Allocation 9. Provide necessary and salient resources to enhance teaching and learning.

10. Ensure parents/ guardians of all Midtown students feel welcomed and have opportunities to engage with the school and strengthen their ability to support their students.11. Increase the diversity of parents engaging in

school functions

9A. Continue to provide subject specific professional memberships for teachers.

10A. Create opportunities for students and teachers to engage in non-academic discussions.

10B. Engage with parents to create opportunities for them to volunteer on campus.

11B. Continue to utilize parents and local businesses to serve on the CTAE advisory board and engage in mock interviews and other school activities.

11C. Create parent surveys in order to identify skills and strengths within our parent group. Create opportunities for parents to teach or share their skills with our community.

Strategic Plan Priority Ranking

Insert the school's priorities from Higher to Lower

Higher

ower

- 1. Academic Excellence
- 2. Empowering Leaders & Staff
- 3. Building Student Support
- 4. School Support

Note: these rankings are from November 2023 GO Team discussion



CONNECTING THE STRATEGIC PLAN & CONTINUOUS IMPROVEMENT PLAN

Strategic Plan Priority

Offer a rigorous and

CIP SMART Goal

By May 2025, increase CCRPI

content mastery score from 89.8

in 2023 to a score of 91.25 with

a specific focus on students with

disabilities

By May 2025, increase the 2023-2024 students' average

daily attendance rate of

92.3% by 1.5% in order to

better support students

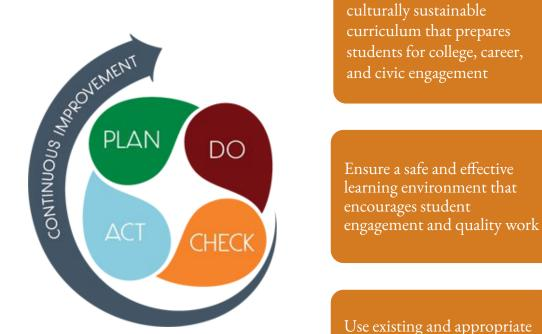
academically, socially, & emotionally.

Key Indicator

CCRPI Content

Mastery Data, MAP

data, EOC data



Use existing and appropriate tools to measure, analyze, and communicate student progress

Increase graduation rate by 2% to 93.3% from the 2022-23 graduation rate of 91.3% APSgraphs attendance dashboard, IC attendance reports

CCRPI graduation rate (4 & 5 year grade rate)

DATA DISCUSSION

SPRING MAP RESULTS All Students by Cohort

High School Quintile for Achievement Drill Down

The below percentages show what percent of students at each school land in each quintile based on the achievement percentile from MAP Growth. *click a cohort or section below to generate a student list Data is updated nightly during each testing window. Active enter Percent Lo %ile <21 Lo %ile <21 Avg %ile 21-40

Achievement Percentile Quintile




School	Cohort	Window	Exam	Exams						
Midtown	2025	Fall 2024-2025	Math	338	18%	1	6%	16%	17%	33%
			Reading	346	19%	5 <u>1</u>	4%	16%	20%	30%
	2026	Fall 2024-2025	Math	378	12%	14%	16%	1	19%	39%
			Reading	378	11%	14%	21%		23%	31%
	2027	Fall 2024-2025	Math	415	13%	13%	15%	1	.9%	40%
			Reading	411	12%	12%	17%		25%	34%
	2028	Fall 2024-2025	Math	376	17%	13	% 11%	6	19%	39%
			Reading	380	9%	13%	15%	í	27%	35%

SPRING MAP RESULTS All Students- Math

High School Aggregate Quintiles for Achievement

The below percentages show what percent of students at each school land in each quintile based on MAP Growth percentile for Achievement.

click a school or DISTRICT row to see grade level and cohort performance if there are above 10 students per grade or cohort



School	Window	Exams					
DISTRICT	Spring 2023-2024	6,486	33%	22%	15%	12%	18%
	Fall 2024-2025	10,166	32%	23%	16%	12%	17%

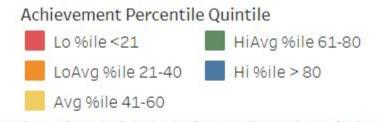
School	Window	Exams					
Midtown	Spring 2023-2024	1,147	12%	14%	16%	17%	41%
	Fall 2024-2025	1,509	15%	14%	15%	18%	38%

SPRING MAP RESULTS Students w. Disabilities- Math

High School Aggregate Quintiles for Achievement

The below percentages show what percent of students at each school land in each quintile based on MAP Growth percentile for Achievement.

click a school or DISTRICT row to see grade level and cohort performance if there are above 10 students per grade or cohort



School	Window	Exams				
DISTRICT	Spring 2023-2024	784	73%	16%	5%	
	Fall 2024-2025	1,212	70%	16%	6%	5%


School	Window	Exam:=+					
Midtown	Spring 2023-2024	88	50%	24%	10%	9%	7%
	Fall 2024-2025	114	60%	18%	8%	8%	7%

SPRING MAP RESULTS EL/ EL Monitored Students- Math

High School Aggregate Quintiles for Achievement

The below percentages show what percent of students at each school land in each quintile based on MAP Growth percentile for Achievement.

click a school or DISTRICT row to see grade level and cohort performance if there are above 10 students per grade or cohort



School	Window	Exams					
DISTRICT	Spring 2023-2024	6,486	33%	22%	15%	12%	18%
	Fall 2024-2025	10,166	32%	23%	16%	12%	17%

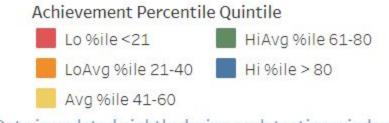
School	Window	Exams						
Midtown	Spring 2023-2024	64	23%	23%	9%	14%		30%
	Fall 2024-2025	84	26%	17%	21%		15%	20%

SPRING MAP RESULTS All Students- Reading

High School Aggregate Quintiles for Achievement

The below percentages show what percent of students at each school land in each quintile based on MAP Growth percentile for Achievement.

click a school or DISTRICT row to see grade level and cohort performance if there are above 10 students per grade or cohort



School	Window	Exams					
DISTRICT	Spring 2023-2024	6,228	28%	21%	20%	19%	13%
	Fall 2024-2025	10,072	23%	22%	20%	20%	15%

School	Window	Exams					
Midtown	Spring 2023-2024	1,119	13%	12%	17%	28%	30%
	Fall 2024-2025	1,517	13%	13%	17%	24%	33%


SPRING MAP RESULTS EL/ EL Monitored Students-

High School Aggregate Quintiles for Achievement

The below percentages show what percent of students at each school land in each quintile based on MAP Growth percentile for Achievement.

click a school or DISTRICT row to see grade level and cohort performance if there are above 10 students per grade or cohort





School	Window	Exams					
DISTRICT	Spring 2023-2024	6,228	28%	21%	20%	19%	13%
	Fall 2024-2025	10,072	23%	22%	20%	20%	15%

School	Window	Exams					
Midtown	Spring 2023-2024	62	23%	18%	21%	24%	15%
	Fall 2024-2025	83	23%	17%	20%	25%	14%

SPRING MAP RESULTS Students w. Disabilities-

High School Aggregate Quintiles for Achievement

The below percentages show what percent of students at each school land in each quintile based on MAP Growth percentile for Achievement.

click a school or DISTRICT row to see grade level and cohort performance if there are above 10 students per grade or cohort



School	Window 2+	 Exams 				
	Spring 2023-2024	748	65%	18%	9%	6%
	Fall 2024-2025	1,178	57%	22%	11%	7%

School	Window	Exams					
Midtown	Spring 2023-2024	84	48%	18%	18%	14%	5
	Fall 2024-2025	114	45%	26%	11%	12%	6%

GMAS RESULTS

Milestone Subject Comparison: District

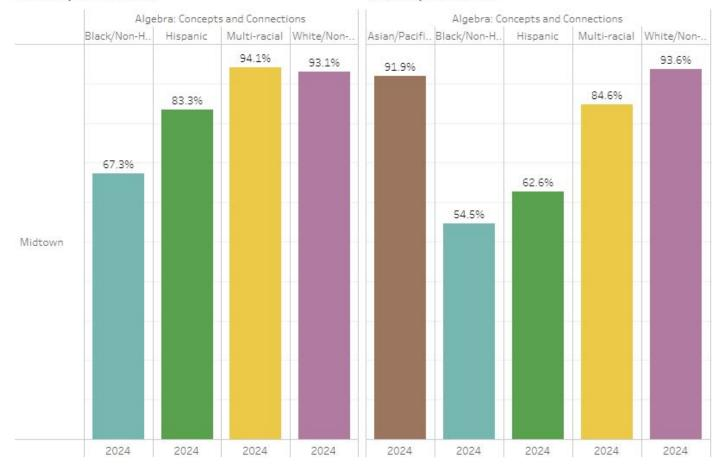
District American Literature & Composition Biology United States History	American Literature &	2023	All	3,533	42%	31%	2	2%
	Composition	2024	All	3,523	42%	27%	23%	8%
	2023	All	3,975	49%	22%	19%	6 10%	
		2024	All	4,031	43%	23%	24%	10%
	United States History	2023	All	2,422	50%	33%	6	14%
		2024	All	2,331	46%	33%		18%
	Algebra: Concepts and	2024	All	3,845	38%	26%	22%	13%

Milestone Subject Comparison: Midtown

Midtown	American Literature &	2023	All	377	16%	20%	46%		18%
	Composition	2024	All	412	15%	22%	35%		28%
	Biology	2023	All	469	23%	18%	29%		30%
		2024	All	489	23%	17%	32%		29%
	United States History	2023	All	174	23%	35%		28%	14%
		2024	All	166	25%	32%		35%	8%
	Algebra: Concepts and	2024	All	289	23%	20%	36%	ñ.	21%

GMAS SUBGROUP RESULTS Algebra: Concepts & Connections

Year by Year Comparison (Developing and Above): Midtown Above): District

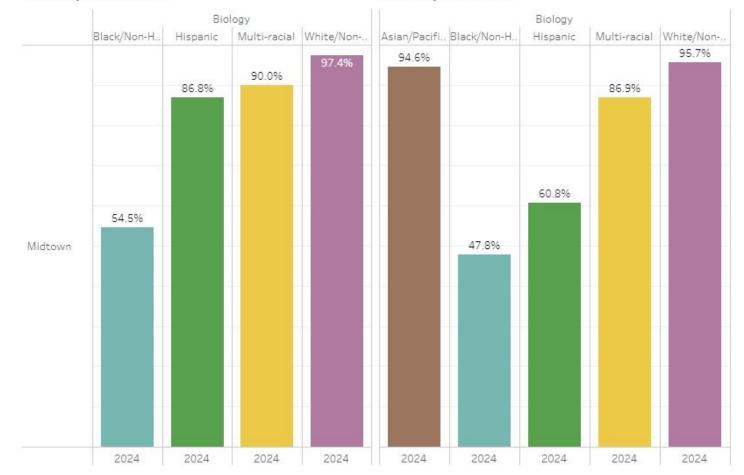


GMAS SUBGROUP RESULTS American Literature

Year by Year Comparison (Developing Year by Year Comparison (Developing and and Above): Midtown Above): District American Literature American Literature Hispanic Multi-racial White/Non.. Asian/Paci., Black/Non-., Hispanic Multi-racial Native Am., White/Non. Black/Non-... 98.1% 97.4% 97.2% 86.7% 86.2% 80.8% 68.8% 66.1% 59.7% 48.7% Midtown 2024 2024 2024 2024 2024 2024 2024 2024 2024 2024

GMAS SUBGROUP RESULTS Biology

Year by Year Comparison (Developing and
Above): MidtownYear by Year Comparison (Developing and
Above): District



GMAS SUBGROUP RESULTS US History

Year by Year Comparison (Developing and Above): Midtown

Year by Year Comparison (Developing and Above): District



GO TEAM DISCUSSION: DATA PROTOCOL

•What do you notice?

•What are your wonderings?

•What additional questions do you have?



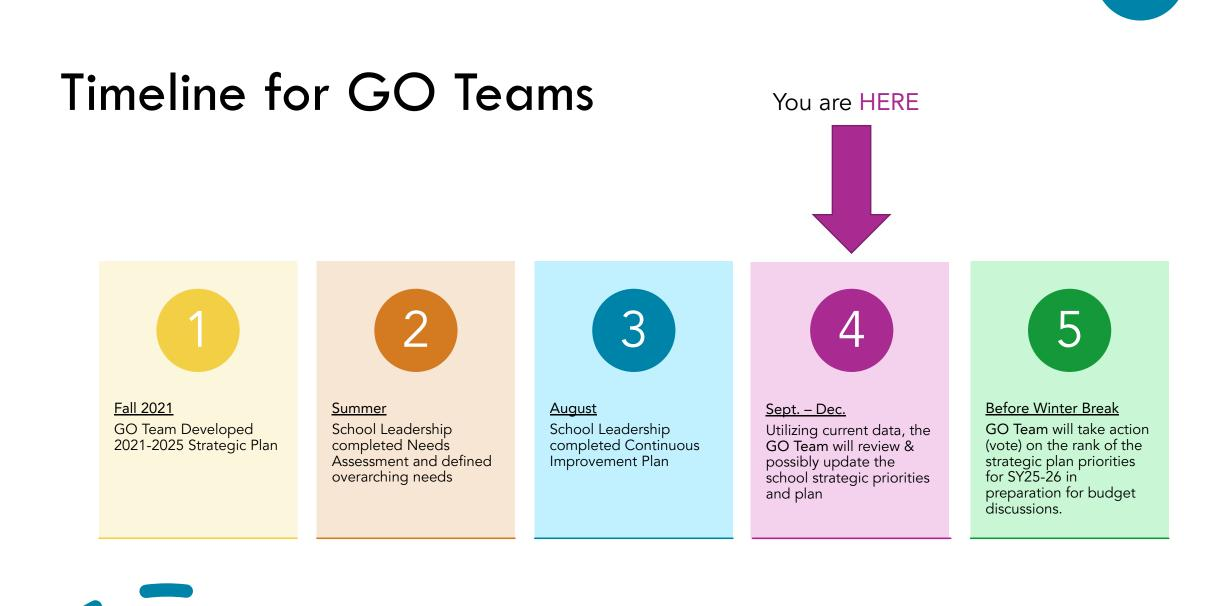


GLOWS & GROWS

GLOWS

GROWS

IMPACT ARE WE ON TARGET TO SUCCESSFULLY ACCOMPLISH OUR PRIORITIES?



QUESTIONS ?

DISCUSSION: OPTIONAL SCHOOL UNIFORM

OPTIONAL SCHOOL UNIFORM

In the 2023-2024 school year, the APS Board of Education updated the <u>district's dress code policy</u>. As part of the update, starting with the 2025-2026 school year if a school wishes to **maintain or explore implementing** an optional school uniform, it **must** go through an engagement process and have a vote as outlined below:



If your school currently has a school uniform and wishes to continue it, you must go through this process!

ABOE POLICY JCDB STUDENT DRESS CODE

(Last Revised, 06/03/2024)

http://tinyAPS.com/?APSDressCodePolicy

REQUIREMENTS

- A top of non-see through fabric
- 2. A bottom of non-see through fabric
- 3. Shoes

1.

4. Undergarments that are not visible

RESTRICTIONS

- No words or symbols that are gang-related, sexually suggestive, obscene or promote illegal behavior
- 2. Nothing associated with alcohol, illegal drugs or tobacco
- 3. No flip-flops, athletic slides or footwear that doesn't support the front and back of the foot

SCHOOL-SPECIFIC DRESS CODES

We have one districtwide student dress code adopted by the Atlanta Board of Education. School-specific dress codes may not contradict Board policy.

Examples of problematic school specific dress-code provisions

"dress in good taste"	"no baggy pants"	"no sweatpants"	"no activewear"	"no short shorts or skirts"	"no spaghetti straps"
"no tube tops"	"no dresses"	"no tight/revealing clothing"	"no leggings"	"no joggers"	"no 'extreme' hairstyles or colors"
"no Crocs"	"all shirts must be tucked in	"no hoodies/hooded jackets"	"hair should be clean and neatly groomed"	"no shirts which expose cleavage"	"students dressed in uniform are better perceived by teachers and peers"



SCHOOL UNIFORMS

Schools may choose to adopt an *optional* school uniform.

Effective immediately, at no time will students have their instructional time interrupted or be barred from school or class for declining to wear the optional school uniform.

ESTABLISH AN OPTIONAL SCHOOL UNIFORM

If your school currently has a school uniform and wishes to continue it, you must go through this process!

The GO Team needs to **TAKE ACTION (vote)** on **maintaining or exploring implementing an optional school uniform**.

After the motion and a second, the GO Team may have additional discussion. Once discussion is concluded, the GO Team will vote.

If the GO Team votes to move forward, then the team should proceed to discuss the School Uniform Advisory Committee.

TAKE ACTION

DISCUSSION

Only needed if the GO Team voted YES to maintaining or exploring establishing an optional school uniform.

The GO Team will now discuss if they wish to move forward with establishing a School Uniform Advisory Committee.

The School Uniform Advisory Committee will be responsible for:

- **1.** Develop a stakeholder engagement plan to receive feedback on implementing a uniform and its components, if adopted. Must include a minimum 20-day public comment period on any proposed uniform
- **2.** Recommending the optional school uniform components.
- **3.** Establishing the student voting timeline and process (*if necessary*).
- **4.** Determine the length of time the uniform will be in use before reconsideration
- **5.** Developing a communication plan to inform the school community about the optional school uniform, if the uniform is adopted
- 6. Other objectives as defined by the GO Team.

COMMITTEE MEMBERS

Only needed if the GO Team voted YES to maintaining or exploring establishing an optional school uniform.

The GO Team will also need to determine who will be on the committee:

- 1. The GO Team Chair will name the Committee Chair.
- 2. No more than 2 additional GO Team members may be on the committee (a maximum of 3 GO Team Members).
- 3. Committee must have **at least 3 students** as outlined below:
- 4. Other committee members may be added, as determined by the GO Team.



ELEMENTARY

Elementary School <u>with</u> Ambassadors Recommend inclusion of at least 3 student ambassadors

Elementary School <u>without</u> Ambassadors Recommend inclusion of at least 3 students selected by the principal with GO Team input



MIDDLE

Middle School <u>with</u> Student Ambassadors At least 3 student ambassadors

Middle School <u>without</u> Student Ambassadors At least 3 students selected by the principal with GO Team input



High School <u>without</u> Elected Student Government At least 3 students as selected by the principal with GO Team input

ESTABLISH THE

COMMITTEE

Only needed if the GO Team voted YES to maintaining or exploring establishing an optional school uniform.

- The GO Team needs to **TAKE ACTION (vote)** on establishing its **School Uniform Advisory Committee** based on the previous discussion.
- After the motion and a second, the GO Team may have additional discussion.
- Once discussion is concluded, the GO Team will vote.
- If the GO Team votes in the affirmative (yes) for moving forward, then the Chair will need to fill out a committee resolution form (*see example on next slide*) and send to the GO Team Office.

TAKE ACTION

BLANK COMMITTEE RESOLUTION



Committee Establishment Resolution

The ______GO Team shall have a <u>School Uniform Committee</u>. Advisory Committee, consisting of the principal or his/her designee, designated chair, and additional members appointed by the GO Team (see back for list of members).

The committee chair shall attend all meetings of the committee. The Advisory Committee shall serve in an advisory capacity, offering assistance and making recommendations to the GO Team for action. The Advisory Committee shall not have the authority to act on behalf of the GO Team.

Meetings of the Advisory Committee shall be scheduled and publicly noticed by the committee chair. A written report of committee discussions shall be presented by the committee chair to the GO Team at the next scheduled GO Team meeting.

The proposed Advisory Committee has the following goals/objectives (add objectives. if necessary):

- Develop a stakeholder engagement plan to receive feedback on implementing a uniform and its components, if adopted. Must include a minimum 20-day public comment period on any proposed uniform
- b) <u>Recommend the optional school uniform components</u>
- c) Establish the student voting timeline and process (if necessary)
- d) <u>Determine the length of time the uniform will be in use before</u> reconsideration
- <u>Create a communication plan to inform the school community</u> about the optional school uniform, if the uniform is adopted

The proposed Advisory Committee will operate as an AD HOC COMMITTEE.

Expected Committee Time Frame:

(must be completed	ted by last GO Tea	im meeting of SY 24-25	

Principal	Date	GO Team Chair	Date
Advisory Committee Chair	Date	Date Submitted to GO Te	am Office:

GOTEAMS

School Uniform Committee Membership

You may have no more than 3 GO Team members (committee chair and 2 others) on the committee. For middle and high schools, there must be at least 3 student representatives.

For all other members, list the members of the committee below as voted on by the GO Team. Other than GO Team members, names can be provided as individuals are identified. For example, if the GO Team voted for the Committee to have 2 individuals with medical background, and a faith leader, list under Role: Medical, Medical, and Faith Leader.

Role	Name	Email Address
Chair		
	(add additional roug	Caral D

(add additional rows, if needed)

STRONG STUDENTS | STRONG SCHOOLS | STRONG STAFF | STRONG SYSTEM



2

PRINCIPAL'S REPORT



LEVELING AND FY25 BUDGET ADJUSTMENT

September 30, 2024



ENROLLMENT

Projected Enrollment	1711
15-Day Count(08.21.24) Enrollment	1673
Difference	-38

LEVELING

Leveling is the process the District uses to adjust school budget allocations to match student enrollment.

Budget Adjustment*	(\$202,692)
--------------------	-------------

*The budget adjustment reflects the impact of the following: enrollment changes, FY25 reserve, adjustments to Title I, Family Engagement and School Improvement Allocations, Security Grants and FY24 carryover funds

Plan for FY25 Leveling Reserve (\$202,692)

Priorities	APS FIVE Focus Area	Strategies	Requests	Amount
Equipping & Empowering Leaders & Staff	Curriculum & Instruction Signature Programming	Ensure teachers have resources and support for Academic Excellence and Signature Program Certification	Math/Science Instructional Coach	\$125,526
Equipping & Empowering Leaders & Staff	Curriculum & Instruction Signature Programming	Ensure teachers have resources and support for Academic Excellence and Signature Program Certification	Professional Inservice for STEAM Signature Program	\$25,000
Equipping & Empowering Leaders & Staff	Curriculum & Instruction Signature Programming	Ensure teachers have resources and support for Academic Excellence and Signature Program Certification	Additional Support for Music Technology Pathway development	\$50,000
Equipping & Empowering Leaders & Staff	Curriculum & Instruction Signature Programming	Ensure teachers have resources and support for Academic Excellence and Signature Program Certification	EduPly for STEAM PBL Development Support	\$2, 091
Equipping & Empowering Leaders & Staff	Curriculum & Instruction Signature Programming	Ensure teachers have resources and support for Academic Excellence and Signature Program Certification	Signature Programming Travel	\$10,000
Equipping & Empowering Leaders & Staff	Curriculum & Instruction Signature Programming	Ensure teachers have resources and support for Academic Excellence and Signature Program Certification	Substitute Teacher for Collaborative Planning	\$35,000

SUMMARY OF CHANGES AS A RESULT OF FY25 BUDGET ADJUSTMENT

Personnel Changes	Non-Personnel Changes
\$110,791 - Banked Social Studies FTE	\$91,901- School Reserve Funds
Remaini	ng Funds
Safety & Security Grant	\$45,000
School Reserve Funds	\$31,907



SEPTEMBER 2024 STEAM UPDATE



- The Biology Department has been incubating eggs that hatched over the weekend the STEAM Teens & Earth club planted herbs & vegetables in the garden.
- The Physical Science courses will be the lavender and rosemary with their upcoming Bath Ball Unit, and the PE will use vegetables to assist with creating smoothies for Good Health and well-being.
- Oceanography students just returned from a hands-on educational experience at Sapelo Island.
- STEAM Teens visited the GaTEch Campus for GoSTEAM Day of Events visiting two MakerSpace facilities including Flowers Innovation Studio and The Hive. They thoroughly enjoyed the Student Panel w/ Intercultural Ambassadors and GaTech Students.
- Constellations Center for Equity in Computing College of Computing helped the Computer Science Equity Team establish a mission to help create more diversity in the Computer Science Courses
- The Engineering & Technology students have been helping by assembling materials for the STEAM Outdoor Learning Classroom & Garden.
- Ms. Tanner is working with Mr. Heuser to establish Maker Mondays after school for the students.
- Additionally, the Engineering & Technology Class PBL is focused on building rollercoasters.
- Jack-O-Lanterns are still available for purchase in support of TSA

- Merian Women Ensemble performed for the Women's History, Women's Literature Classes, orchestra, and band courses.
- The German Culture Center brought Special Guest speakers to discuss sustainable fashion in Berlin & Paris.
- Students in ASL are incorporating STEAM by engineering masks for their Facial Expressions Unit.
- 10th Grade ELA students painted & displayed art to demonstrate an understanding of their Gothic and Magical Realism Unit

The Mathematics Department has two fascinating field trips coming up:

- Geometry will be visiting the High Museum making connections in Geometry to real world phenomena
- Career Exploration of Actuary Science at Georgia State University



Rescheduled Events due to Hurricane Helene

- Football Game vs. Maynard Jackson- TBD
- Fall Band Concert- TBD
- Jersey/Sports Day- October 24th
- Ike Class Color Shirts Day- October 25th
- Homecoming Pep Rally- October 25th (during school day- student event)
- Homecoming Court Crowning-October 25th Football Game vs. Mays @ 5:30PM (Henderson Stadium)

JOIN US ON SATURDAY, January 11 All GO team members are invited,

All GO team members are invited, but plan to have at **least 3 members** of your GO Team attend!





6th Annual G3 Summit

LEADING WITH PURPOSE: LET'S GET TO WORK

TUSKEGEE AIRMEN GLOBAL ACADEMY

Saturday, September 28, 2024 8:30 AM - 2:30 PM

Go.Grow.Govern.

QUESTIONS?